New Smyrna Beach Demographic Profile



City Area: 41 square miles

City Hall: 210 Sams Avenue

New Smyrna Beach, FL 32168

386-410-2600 | <u>www.cityofnsb.com</u>



Photo credit: City of New Smyrna Beach

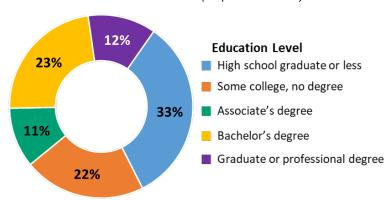
NEW SMYRNA BEACH	2010 Census	2023 Estimate	13 Year Comparison	2028 Projected
Population	24,776	32,400	30.8%	32,557
Households	12,041	15,957	32.5%	16,193
Families	6,994	9,148	30.8%	9,273
Average Household Size	2.04	1.99	-2.5%	1.97
Owner Occupied Housing Units	8,832	12,649	43.2%	13,003
Renter Occupied Housing Units	3,209	3,308	3.1%	3,190
Median Age	53.7	56.2	4.7%	57.4

Per Capita Income: \$47,881

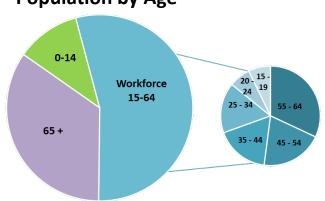
Average Household Income: \$97,084

Average Home Value: \$450,887

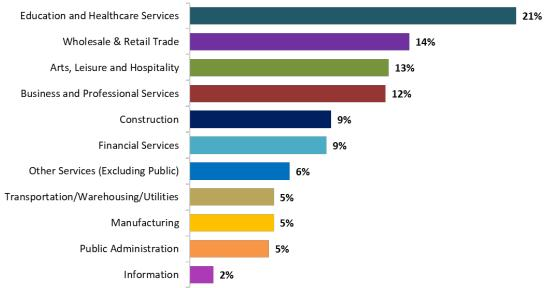
Education Attainment (Population 25 years and over)



Population by Age



Civilian Labor Force by Industry



Age Range	Percent of Population	
0-14	11%	
15-19	4%	
20 - 24	4%	
25 - 34	9%	
35 - 44	10%	
45 - 54	11%	
55 - 64	17%	
65 +	35%	