Orange City Demographic Profile



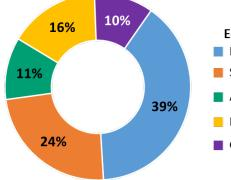
City Area: 7.4 square miles City Hall: 205 E. Graves Ave. Orange City, FL 32763 386-775-5408 | www.ourorangecity.com



Photo credit: City of Orange City

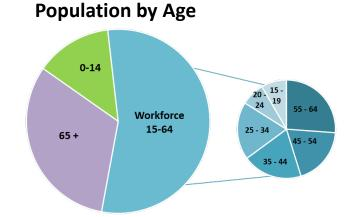
ORANGE CITY	2010 Census	2023 Estimate	13 Year Comparison	2028 Projected	
Population	11,526	13,861	20.3%	14,206	Per Capita Income: \$33,629
Households	5,421	6,303	16.3%	6,514	
Families	3,100	3,417	10.2%	3,508	Average Household Income: \$73,865
Average Household Size	2.10	2.16	2.9%	2.14	
Owner Occupied Housing Units	3,416	3,671	7.5%	3,950	
Renter Occupied Housing Units	2,006	2,632	31.2%	2,564	Average Home Value: \$290,537
Median Age	49.4	52.1	5.5%	53.4	

Education Attainment (*Population 25 years and over*)

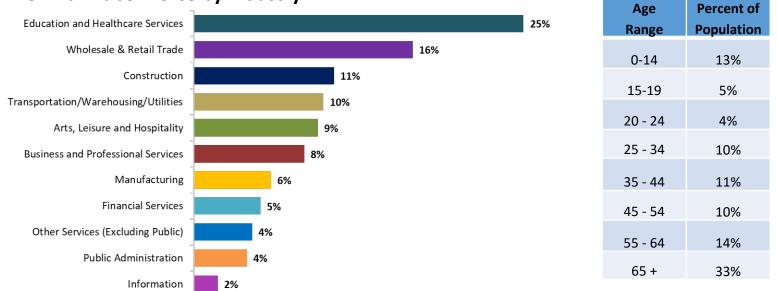


Education Level High school graduate or less Some college, no degree Associate's degree

- Bachelor's degree
- Graduate or professional degree



Civilian Labor Force by Industry



Visuals created by: Volusia County Economic Development. Sources: US Census, Census 2010 Summary File 1. Esri forecasts for 2023 and 2028, U.S. Census American Community Survey Education Attainment 5-year estimate 2021, Zillow Home Value Index (ZHVI) – Single Family Home Typical Home Value 12-month Average