### Orange City Demographic Profile



City Area: 7.4 square miles

City Hall: 205 E. Graves Ave.

Orange City, FL 32763

386-775-5408 | <u>www.ourorangecity.com</u>



Photo credit: City of Orange City

Orange City	Census 2010	Census 2020	2024 Estimate	2029 Projected
Population	11,380	12,632	14,022	14,519
Households	5,359	5,791	6,361	6,664
Families	2,945	3,192	3,511	3,612
Average Household Size	2.08	2.14	2.16	2.14
Owner Occupied Housing Units	3,056	3,239	4,051	4,428
Renter Occupied Housing Units	2,303	2,552	2,310	2,236
Median Age	48.7	48.8	51.1	52.7

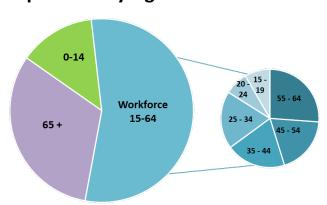
# Average Household Income \$87,192

## Per Capita Income \$39,598



### Average Home Value \$299,893

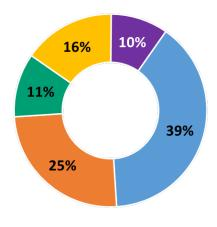
#### **Population by Age**



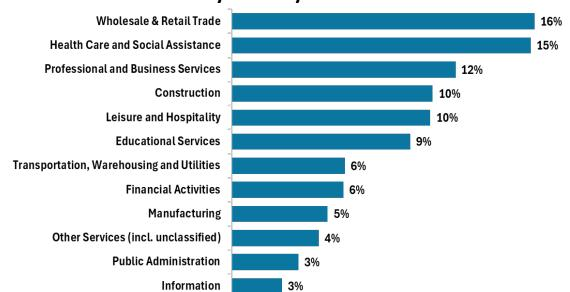
Age	Percent of Population	
0-14	13%	
15-19	5%	
20 - 24	5%	
25 - 34	11%	
35 - 44	10%	
45 - 54	11%	
55 - 64	13%	
65 +	32%	

#### **Education Attainment**

(Population 25 years and over)



#### **Civilian Labor Force by Industry**



#### **Education Level**

- High school graduate or less
- Some college, no degree
- Associate's degree
- Bachelor's degree
- Graduate or professional degree